Zinc Deficiency in Latin America and the Caribbean

Food and Nutrition Bulletin 2015, Vol. 36(Supplement 2) S129-S138 © The Author(s) 2015 Reprints and permission: sagepub.com/journalsPermissions.nav DOI: 10.1177/0379572115585781 fnb.sagepub.com



Gustavo Cediel¹, Manuel Olivares¹, Alex Brito², Héctor Cori³, and Daniel López de Romaña⁴

Abstract

Background: Zinc deficiency affects multiple vital functions in the life cycle, especially growth. Limited information is available on the magnitude of zinc deficiency in Latin America and the Caribbean. **Objective:** To examine the latest available information on both the prevalence of zinc deficiency and the risk of zinc deficiency in Latin America and the Caribbean.

Methods: The prevalence of zinc deficiency was identified through a systematic review looking for the latest available data on serum zinc concentrations from surveys or studies with national representativeness conducted in Latin America and the Caribbean. The risk of zinc deficiency in Latin America and the Caribbean was estimated based on dietary zinc inadequacy (according to the 2011 National Food Balance Sheets) and stunting in children under 5 years of age.

Results: Only four countries had available national biochemical data. Mexican, Colombian, Ecuadorian, and Guatemalan children under 6 years of age and women 12 to 49 years of age had a high prevalence of zinc deficiency (19.1% to 56.3%). The countries with the highest risk of zinc deficiency (estimated prevalence of inadequate zinc intake >25% plus prevalence of stunting >20%) were Belize, Bolivia, El Salvador, Guatemala, Haiti, Honduras, Nicaragua, and Saint Vincent and the Grenadines. Zinc dietary inadequacy was directly correlated with stunting (r = 0.64, p < .001).

Conclusions: Prevalence data from the four available Latin America and Caribbean national surveys indicate a high prevalence of zinc deficiency in children under 6 years of age and women 12 to 49 years of age. High rates of both estimated zinc dietary inadequacy and stunting were also reported in most Latin America and Caribbean countries.

Keywords

zinc, deficiency, stunting, Latin America, Caribbean

Introduction

Zinc is an essential trace mineral that serves as a cofactor for over 300 enzymes and is important for the maintenance of biochemical functions throughout life.¹ Zinc deficiency has been associated with a variety of biochemical and physiological abnormalities, such as retarded growth and impaired immune function.² The development of zinc deficiency can be a result of dietary

- ¹ Micronutrients Laboratory, Institute of Nutrition and Food Technology, University of Chile, Santiago, Chile
- ² US Department of Agriculture Agricultural Research Service, Western Human Nutrition Research Center, Davis, CA, USA
- ³ Nutrition Science Director in Latin America for DSM Nutritional Products
- ⁴ Micronutrient Initiative, Ottawa, Canada

Corresponding Author:

Daniel López de Romaña, Jirón Batallón Libres de Trujillo 159, Apt. 102, Santiago de Surco, Lima, Peru. Email: dlopezderomana@gmail.com inadequacy, increased requirements during rapid growth periods, malabsorption, increased losses, and/or impaired utilization.³ A U-shaped relationship has been suggested between zinc status and optimal health.^{4,5} Serum zinc concentration is the most frequently used biochemical indicator of zinc status in populations.⁶ Alternatively, the risk of zinc deficiency has been commonly estimated based on dietary intake and childhood stunting.7,8 The objective of the present article was to estimate the magnitude of zinc deficiency in Latin America and the Caribbean based on the prevalence of low serum zinc concentrations assessed at the national level. Additionally, we examined the risk of zinc deficiency using both the amount of absorbable zinc present in the national food supply and rates of stunting in children under 5 years of age.

Methods

Prevalence of Zinc Deficiency

A systematic review was conducted between July 2011 and April 2012 and updated in August 2014 to identify surveys and representative studies that assessed zinc deficiency based on serum zinc concentrations. All available evidence conducted in apparently healthy populations regarding the prevalence of zinc deficiency in Latin America and the Caribbean since 2000 was included. PubMed, LILACS, Nutrinet, and Scielo were used to identify research articles by combining the terms "zinc," "deficiency," "intake," and "prevalence" with the name of each country in Latin America and the Caribbean. Studies were not excluded on the basis of language. In addition, national surveys were identified by accessing the websites of the ministries of health for each country. The prevalence of zinc deficiency was reported by low serum zinc concentrations according to cut points used in each study or survey. A prevalence of zinc deficiency higher than 20% was considered to be a public health problem.^{1,8}

Estimation of the Prevalence of Inadequate Zinc Intake

The dietary intake of zinc at the national level was also explored for those countries for which there was a lack of national biochemical data but dietary intake information was available from food frequency questionnaires or 24-hour recalls. Estimated Average Requirements (EAR) were used to assess adequacy of dietary intake.⁴ The sequence of calculations to estimate the prevalence of inadequate zinc intake was based on the following analytical methods and model assumptions of the standardized approach recommended by the International Zinc Nutrition Consultative Group (IZiNCG):4,9,10 1) The country-specific average daily per capita availabilities (kcal/capita/day) of foods were obtained from food balance sheets.¹¹ 2) The total zinc and phytate contents of the daily food supply were estimated by using the food composition database of the World Food System International Mini-list.¹² 3) The physiological requirements for zinc were calculated based on the age and sex distribution of the population of each country.⁴ 4) The total population for each Latin American and Caribbean country was obtained from the Institute for Health Metrics and Evaluation (IHME), University of Washington.¹³ 5) The percentage of the mean physiological requirement for zinc that is available in the national food supply was calculated by dividing the estimated absorbable zinc content of the national food supply by the national physiological requirements. 4,9,10 6) The prevalence of inadequate zinc intake was estimated assuming a 25% interindividual coefficient of variation (CV). This CV was based on existing data for which the intake distribution variability had been determined.¹⁴⁻¹⁶ The estimated prevalence rates of inadequate zinc intake were categorized as low (< 15%), moderate (15% to 25%), or high (> 25%).⁸

Prevalence of Stunting

Stunting data (length- or height-for-age z-score < 2 SD) were identified using the latest World Health Organization (WHO) child growth standards.^{17,18} The prevalence of stunting was categorized as low (< 20%), medium (20% to 29%), high (30% to 39%), or very high (\geq 40%) according to the WHO classification.^{19,20}

Risk of Zinc Deficiency per Country

Each individual country was classified into one of four categories of risk of zinc deficiency according to a composite index suggested by Wessells et al.¹⁰ This indicator was based on integrating both the estimated prevalence of inadequate zinc intake and the prevalence of stunting, with a score of 1 representing the highest risk of zinc deficiency and 4 the lowest risk. A score of 1 corresponded to an estimated prevalence of inadequate zinc intake > 25% and a prevalence of stunting > 20%; a score of 2 corresponded to an estimated prevalence of inadequate zinc intake < 25% and a prevalence of stunting > 20%; a score of 3 corresponded to an estimated prevalence of inadequate zinc intake > 25% and a prevalence of stunting < 20%; a score of 4 corresponded to an estimated prevalence of inadequate zinc intake < 25% and a prevalence of stunting < 20%.

Statistical Analyses

Prevalence data were reported as percentages and confidence intervals. In those countries with two available national surveys or representative studies. A chi-squared test was used to compare discriminant data. The estimated prevalence of inadequate zinc intake was correlated with the prevalence of stunting by country using the Spearman correlation coefficient. Statistical analyses were conducted and the figures were plotted using the R programming language, version $3.1.0.^{21}$ A *p* value < .05 was considered to indicate statistical significance.

Results

Prevalence of Zinc Deficiency in Latin America and the Caribbean

A total of 506 articles were initially identified, of which 47 were excluded because of duplication. After review of the titles and abstracts, 395 studies were excluded because the information was not relevant to the purpose of the review, leaving the number of selected studies at 67. After a detailed review, the final number of selected studies was 6. National data were available from five countries (Argentina, Colombia, Ecuador, Guatemala, and Mexico).²²⁻²⁷ Serum zinc was assessed in all surveys by using atomic absorption spectrophotometry. The prevalence of low serum zinc

was based on two cut points: < 65 μ g/dL in Mexico, Colombia, and Ecuador^{23,24,26,27} and < 70 μ g/dL in Guatemala.²² Four countries (Mexico, Guatemala, Colombia, and Ecuador) reported biochemical data for children under 6 years of age, and two countries (Mexico and Ecuador) also presented information on women of childbearing age. Only one country (Argentina) had information on national dietary intake.²⁵

Overall reported data indicate a high prevalence of zinc deficiency in children under 6 years of age (Figure 1). In Colombia, the 2010 national survey showed that the prevalence of zinc deficiency varied with ethnicity (56.3% in indigenous and 42.1% in nonindigenous people) and geographic area (47.8% in rural and 41.4% in urban areas).²³ Similarly, in Guatemala, the prevalence of zinc deficiency was higher in indigenous than in nonindigenous children (41.2% vs. 29.8%) and in children from rural areas than in children from urban areas (41.8% vs. 24.8%).²² In Ecuador, the prevalence of zinc deficiency was slightly higher in indigenous children than in mestizos and those of other ethnicities (32.4% vs. 29%).²⁴ In Mexico, the prevalence of zinc deficiency varied mildly by age, with rates of 29.2%, 27.5%, and 26.4% for children 1 to 2, 3 to 4, and 5 to 6 years of age, respectively.²⁶ Mexican and Ecuadorian women 12 to 49 years of age also had high rates of zinc deficiency (28% and 56%, respectively).^{24,27}

Mexico and Colombia have conducted two consecutive national surveys that collected information on serum zinc concentrations. In Mexican children between 6 months and 11 years of age, the prevalence of zinc deficiency was 25.3% (95% CI, 22.8% to 27.8%) in 1999 and 26.6% (95% CI, 21.2% to 32.6%) in 2006 (p = .51).^{26,28} In Colombia, children under 6 years of age had a prevalence of zinc deficiency of 26.9% (95% CI, 23.8% to 30.1%) in 2005, which increased to 43.3% (95% CI, 41.2% to 45.4%) in 2010 (p < .001).^{23,29}

The only country with available national data on dietary intake of zinc (by 24-hour recall) was Argentina. Argentinian children between 6 and 23 months of age had an average intake of approximately 5.7 mg/day (11.6% [95% CI, 10.4% to 12.9%] under the EAR), while in children between 2 and 5 years of age, the average

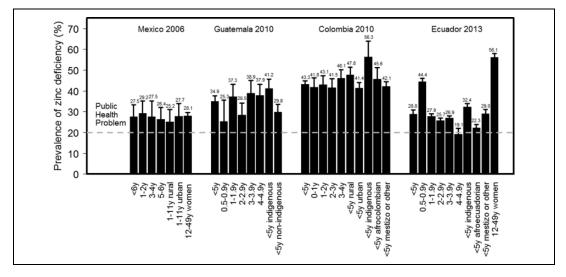


Figure 1. Prevalence of zinc deficiency in Latin America and the Caribbean.

intake of zinc was approximately 8.5 mg/day (4.2% [95% CI, 3.9% to 5.0%] under the EAR).²⁵

Estimated Inadequate Zinc Intake

Most countries in Latin America and the Caribbean had a high prevalence (> 25%) of inadequate zinc intake, including Colombia, Brazil, Venezuela, Uruguay, Belize, Haiti, Suriname, Honduras, Grenada, Nicaragua, Peru, El Salvador, Panama, Paraguay, Guatemala, Bolivia, Dominica, Saint Vincent and the Grenadines, Guyana, Bahamas, Saint Lucia, Saint Kitts and Nevis, Netherlands Antilles, Antigua and Barbuda, and Barbados (Table 1 and Figure 2A). Cuba, Mexico, Chile, Ecuador, Jamaica, and Trinidad and Tobago had a moderate estimated prevalence of inadequate zinc intake (15% to 25%), while Costa Rica, Argentina, and the Dominican Republic had a low prevalence (< 15%).

Prevalence of Stunting

Haiti and Honduras had a high prevalence (30% to 39%) and Guatemala a very high prevalence ($\geq 40\%$) of stunting (Figure 2B). Peru, El Salvador, Belize, Nicaragua, Saint Vincent and the Grenadines, Bolivia, and Ecuador had a medium prevalence of stunting (20% to 29%). Chile, Trinidad and Tobago, Cuba, Jamaica, Costa Rica,

Brazil, Argentina, the Dominican Republic, Suriname, Venezuela, Mexico, Uruguay, Guyana, Paraguay, and Panama had a low prevalence of stunting (< 20%). A direct correlation (r =0.64, p < .001) was found between the estimated prevalence rates of inadequate zinc intake and stunting using information across 25 countries with matching data (Figure 3).

Risk of Zinc Deficiency per Country

The countries with the highest risk of zinc deficiency (estimated prevalence of inadequate zinc intake > 25% plus a prevalence of stunting > 20%) were Belize, Bolivia, El Salvador, Guatemala, Haiti, Honduras, Nicaragua, and Saint Vincent and the Grenadines. Ecuador was the only country with an estimated prevalence of inadequate zinc intake $\leq 25\%$ together with a prevalence of stunting > 20%. The countries with an estimated prevalence of inadequate zinc intake > 25% and a prevalence of stunting $\leq 20\%$ were Brazil, Colombia, Guyana, Panama, Paraguay, Peru, Suriname, Uruguay, and Venezuela. The countries with a low risk of zinc deficiency (estimated prevalence of inadequate zinc intake $\leq 25\%$ together with a prevalence of stunting < 20%) were Mexico, Jamaica, the Dominican Republic, Cuba, Costa Rica, Chile, and Argentina.

<u> </u>
201
⊒.
an
ibbear
ij
Cari
-
e
ቲ
Ъ
ar
ន
eri
Am
Latin A
ati
⊒.
ata
Oa1
_
ĕ
Sheet
poo
Ğ
nal
latio
Jai
2
o
ased
Ba
- -
É
đ
Su
Zinc
Ä
o
late
ᆎ
ě
Inad
<u> </u>
of
e
aler
eva
Pre
lated
<u> </u>
Est
<u> </u>
able
q
ĥ
-

Country	Population (thousands)	Energy (kcal)	Zinc (mg/day) ¹	Phytate (mg/day) ¹	Phytate: zinc molar ratio ³	% Energy from animal-source foods (100 mg)	% Zinc from animal- source foods	Total zinc per 1,000 kcal (mg)	Estimated fractional absorption ⁴	Absorbable zinc (mg) ⁵	% Physiolgical requirements	Estimated % of population with inadequate zinc intake ⁶
Argentina	40.5	3,151	15.9	639.5	3.969	29.9	65.1	5.067	0.27	4.3	159.8	13.6
Belize	0.3	2,757	11.3	1,797.5	15.724	18.7	37.1	4.109	0.23	2.6	95.7	29.1
Bolivia	10.1	2,535	10.7	1,757.1	16.219	17.6	40.4	4.235	0.23	2.5	92.3	40.1
Brazil	196.7	3,286	15.9	1,542.0	9.614	24.3	54.6	4.837	0.22	3.5	129.1	25.8
Chile	17.3	2,995	16.4	467.5	2.829	24.5	49.4	5.468	0.29	4.7	175.2	18.4
Colombia	46.9	2,582	14.8	I, I48.5	7.664	5.7	14.8	5.751	0.22	3.5	131.6	25.5
Costa Rica	4.7	2,903	13.0	823.7	6.270	20.1	49.3	4.485	0.27	3.5	128.5	11.5
Cuba	11.2	3,273	13.2	I,029.9	7.751	14.5	32.0	4.023	0.25	3.3	123.0	17.5
Dominican	0	2,598	9.7	937.3	9.589	15.3	47.0	3.728	0.27	2.7	98.9	13.6
Republic												
Ecuador	14.7	2,475	0.11	778.9	7.003	29.4	55.6	4.453	0.28	3.1	114.2	22.4
El Salvador	6.2	2,465	11.2	961.6	8.493	12.7	28.9	4.551	0.26	3.0	110.3	34.5
Guatemala	14.7	2,503	10.0	I,936.3	19.173	9.9	23.7	3.998	0.23	2.3	85.4	38.6
Guyana	0.8	2,639	11.2	895.3	7.884	16.2	40.4	4.264	0.27	3.0	112.4	44
Haiti	10.1	2,089	7.7	1,441.9	18.619	7.3	20.8	3.674	0.26	2.0	74.6	31.2
Honduras	7.8	2,627	11.3	902.7	7.935	15.5	31.1	4.291	0.27	3.0	112.4	31.6
Jamaica	2.7	2,787	11.5	524.8	4.538	17.5	48.2	4.112	0.30	3.5	128.7	24.2
Mexico	114.8	3,020	16.4	1,102.3	6.656	20.2	38.7	5.434	0.24	3.9	143.6	17.5
Nicaragua	5.9	2,552	10.6	901.7	8.391	12.1	26.7	4.172	0.27	2.9	107.5	33.0
Panama	3.6	2,634	12.0	789.2	6.495	21.1	47.5	4.571	0.27	3.3	122.0	36.5
Paraguay	9.9	2,699	12.4	1,123.3	9.004	17.8	30.2	4.581	0.25	З.І	114.7	37.8
Peru	29.4	2,624	1.1	1,755.7	15.717	10.8	30.8	4.218	0.23	2.5	94.6	34.5
Saint Vincent	0.1	2,972	13.0	780.3	5.943	19.3	50.2	4.377	0.27	3.5	130.0	42.9
and Grenadines												
Suriname	0.5	2,718	10.3	557. I	5.335	13.5	43.8	3.807	0.30	3.2	117.1	31.6
Uruguay	3.4	2,941	15.7	687.3	4.328	24.9	48.6	5.351	0.27	4.2	155.4	27.4
Venezuela	29.3	2,865	14.7	876.9	6.953	19.8	47.3	5.131	0.25	3.6	133.9	27.1
Total	23.5	2,747	12.4	1245.6	8.884	17.6	40.I	4.507	0.62	3.2	119.7	28.4
į			.									

 $^a\rm Zinc$ and phytate contents of the daily food supply. $^b\rm 660=molecular$ weight of zinc.

^cPhytate:zinc molar ratio: (mg phytate/660)/(mg zinc/65.4). ^d ^dEstimated fractional absorption according to IZiNG.⁴ ^eAbsorbable zinc: fractional absorption * zinc intake. ^fEstimation of the population with inadequate zinc based on 25% of coefficient of variation.

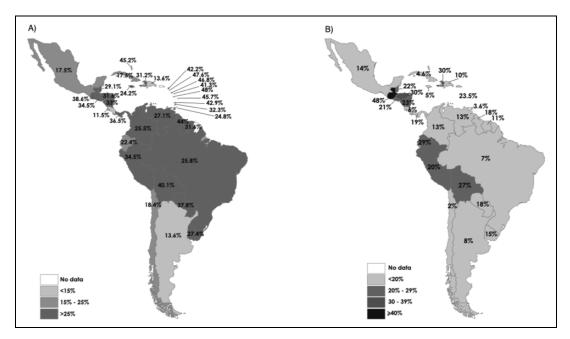


Figure 2. (A) Map of risk category of estimated percentage of population with inadequate zinc intake. (B) Map of prevalence of stunting in Latin America and the Caribbean.

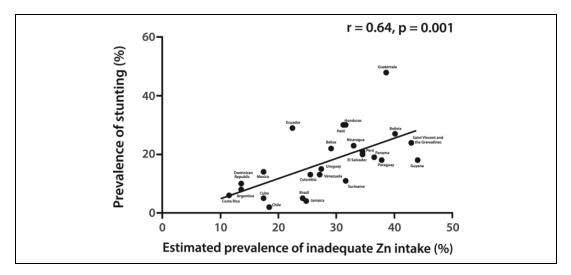


Figure 3. Correlation between estimated prevalence of inadequate zinc intake and prevalence of stunting in Latin America and the Caribbean.

Discussion

The objective of this review was to estimate the magnitude of zinc deficiency in Latin America and the Caribbean based on the prevalence of low serum zinc concentrations or dietary intake assessed at the national level. Stunting prevalence and the risk of zinc deficiency were also assessed. We found that since 2000 only four countries in Latin America and the Caribbean (Mexico, Guatemala, Colombia, and Ecuador) have included the assessment of zinc status in nationally representative surveys. Overall, these countries reported a high prevalence of zinc deficiency in children under 6 years of age. Mexico and Ecuador also evaluated the zinc status of girls and women 12 to 49 years of age and found a high prevalence of zinc deficiency in this population. Based on biochemical analyses, the information suggests that zinc deficiency is a public health problem in countries for which data are available.

Mexico and Colombia have been active in evaluating and implementing strategies to alleviate zinc deficiency. Both countries have conducted two consecutive national surveys and implemented interventions at the national level. Programs in Mexico, such as Liconsa and Oportunidades, which distribute milk fortified with 11.5 mg of zinc/100 g to preschoolers, have been shown to be effective in increasing serum zinc concentrations and reducing the prevalence of zinc deficiency (from approximately 1% to 10%).³⁰ In addition, the fortified complementary food Nutrisano has been shown to be effective in improving serum zinc in zinc-deficient children (p < .05).³¹ The Ministry of Health in Mexico has distributed zinc-fortified (20 mg zinc/kg) corn and wheat flours since 1999³², with both flours having high stability and acceptability by the population.³³ In Colombia, a national program using the fortified complementary food Bienestarina based on cereal flour with 8.3 mg of zinc/ 100 mg was implemented in 1976.³⁴ Despite these efforts, zinc deficiency, as determined by consecutive surveys, remains high in children under 6 years of age in both countries.

A common feature in Latin America and Caribbean countries with available data on zinc status is that the prevalence of zinc deficiency is higher among disadvantaged and vulnerable groups, such as indigenous populations in Guatemala, Colombia, and Ecuador. This situation may be explained in part by the usual diet of these groups, which is characterized by a low supply of or access to zincrich foods (meat) and a high intake of inhibitors of zinc absorption (phytate).³⁵ Furthermore, these groups are usually exposed to infection, inflammation, and an elevated incidence and duration of acute and persistent diarrhea, which can result in a high loss of zinc in the feces.³⁶⁻³⁸ The prevalence of zinc deficiency is also higher among rural than urban children. Presumably, these demographic differences overlap because the vast majority of indigenous people live in rural locations. The higher prevalence of zinc deficiency in these groups may also be partly explained by cultural differences, given that indigenous people have their own distinct languages and social and political institutions that differ from those of mainstream society, which may lead to problems of supply, distribution, and stock points in the delivery, storage, and coverage of foods or supplements containing zinc delivered by national programs implemented by governments.³⁹

Because of the small amount of biochemical data available, we proceeded to estimate the risk of zinc deficiency using indirect indicators (inadequate zinc intake and stunting). According to our study, the estimated average prevalence of inadequate zinc intake in Latin America and Caribbean countries was 28% (95% CI, 11.5% to 44%), and most countries were classified as being at high risk. These high figures for the risk of zinc inadequacy are consistent with data estimated by IZiNCG in 2004, which suggest that the amount of absorbable zinc currently available from the food supply in Latin American and Caribbean countries is still insufficient to reach the physiological requirements for most individuals. In 2004, the median percentage of the EAR consumed was 22.6% (IQR, 11.5% to 45%); in 2011, the median percentage of the EAR consumed was 28.2% (IQR, 22.4% to 34.5%) (p =.15).⁴ A direct correlation was found between the estimated prevalence of inadequate zinc intake and the prevalence of stunting in children under 5 years of age (r = 0.64, p < .001). A similar correlation was reported by IZiNCG for 2004 $(r = 0.61, p < .001)^4$ and in a global analysis of zinc status for the period from 2003 to 2007 in 138 low- and middle-income countries (r = 0.48, p < .001).¹⁰ These studies were conducted mostly in vulnerable populations that may have higher rates of dietary inadequacy and poor linear growth.

On average, 17% (range, 2% to 48%) of children under 5 years of age in Latin America and the Caribbean were stunted. Based on this review, the countries with the highest risk of zinc deficiency (estimated prevalence of inadequate zinc intake > 25% and prevalence of stunting > 20%) were Belize, Bolivia, El Salvador, Guatemala, Haiti, Honduras, Nicaragua, Saint Vincent, and the Grenadines.^{8,10} These countries should be prioritized for biochemical and dietary assessments of population zinc status and for implementation of intervention strategies. Costa Rica and Argentina had the lowest risk of zinc deficiency.

The magnitude of zinc deficiency is difficult to evaluate because of the lack of functional and clinical indicators as well as the limited number of biomarkers currently available to assess zinc status in populations.⁴⁰ Few studies incorporating biochemical analyses of serum zinc were available from Latin America and the Caribbean. Although serum zinc has limitations, including low sensitivity, specificity, and predictive value for individuals, it is the most commonly used biomarker for assessing zinc status in large populations.⁶ Most of the available studies have been conducted in samples with low representativeness, which substantially limits comparisons across countries. Our description of zinc deficiency was based on multiple prevalence points, without assessments or predictions over time. The influence of inflammation on zinc status cannot be assessed due to a lack of inflammatory markers in the available surveys. The estimation of the risk of zinc inadequacy was based on calculations from dietary surveys not applied individually; instead we used national food balance sheets based on estimations of the supply of food per capita. Stunting is not a specific condition for zinc deficiency, and the composite index to classify the risk of zinc inadequacy in countries does not provide a true indication of the real magnitude of zinc deficiency. Although these limitations exist, this is the first review aiming to estimate the magnitude of zinc deficiency in Latin America and the Caribbean, prioritizing biochemical analyses and secondarily utilizing the estimation of the risk of zinc inadequacy. This review aims to identify the countries most afflicted by zinc deficiency in order to implement cost-effective strategies focused on improving zinc status, especially in groups at higher risk for zinc deficiency.

Conclusions

Few countries in Latin America and the Caribbean have representative data on zinc status based on biochemical assessment. Results from the four available national surveys indicate a high prevalence of zinc deficiency in children under 6 years of age and women 12 to 49 years of age. High rates of both the estimated inadequate dietary intake of zinc and stunting were also reported from most Latin America and Caribbean countries. Overall, based on available data on dietary intake and stunting, zinc deficiency appears to be a public health problem in some countries of Latin America and the Caribbean, with numerous other countries in the region being at risk for inadequacy.

Acknowledgments

We are grateful to Gina Bautista and Francisca Villagran for their support in data collection, and we thank Dr. Kenneth H. Brown for providing input in the design of the study.

Authors' Contributions

Gustavo Cediel, Manuel Olivares, Alex Brito, and Daniel López de Romaña designed the study; all authors interpreted the data and helped to prepare the manuscript. All authors read and approved the final manuscript.

Declaration of Conflicting Interests

The author(s) declared the following potential conflicts of interest with respect to the research, authorship, and/or publication of this article: Gustavo Cediel, Manuel Olivares, Alex Brito, and Daniel López de Romaña declare no potential conflicts of interest. Hétor Cori is Nutrition Science Director in Latin America for DSM Nutritional Products.

Funding

The author(s) disclosed receipt of the following financial support for the research, authorship, and/or publication of this article: This study received financial support for the research and publication by DSM Nutritional Products.

References

- Hess SY, Lönnerdal B, Hotz C, Rivera JA, Brown KH. Recent advances in knowledge of zinc nutrition and human health. Food Nutr Bull 2009;30: S5-11.
- 2. Brown KH, Peerson JM, Rivera J, Allen LH. Effect of supplemental zinc on the growth and

serum zinc concentrations of prepubertal children: A meta-analysis of randomized controlled trials. Am J Clin Nutr 2002;75:1062-71.

- Prasad AS. Discovery of human zinc deficiency and studies in an experimental human model. Am J Clin Nutr 1991;53:403-12.
- Brown KH, Rivera JA, Bhutta Z, Gibson RS, King JC, Lönnerdal B, Ruel MT, Sandtröm B, Wasantwisut E, Hotz C. International Zinc Nutrition Consultative Group (IZiNCG) technical document #1. Assessment of the risk of zinc deficiency in populations and options for its control. Food Nutr Bull 2004;25: S99-203.
- Milne DB, Canfield WK, Mahalko JR, Sandstead HH. Effect of dietary zinc on whole body surface loss of zinc: Impact on estimation of zinc retention by balance method. Am J Clin Nutr 1983;38: 181-6.
- Hess SY, Peerson JM, King JC, Brown KH. Use of serum zinc concentration as an indicator of population zinc status. Food Nutr Bull 2007;28: S403-29.
- Hotz C. Dietary indicators for assessing the adequacy of population zinc intakes. Food Nutr Bull 2007;28: S430-53.
- de Benoist B, Darnton-Hill I, Davidsson L, Fontaine O, Hotz C. Conclusions of the Joint WHO/UNICEF/ IAEA/IZiNCG Interagency Meeting on Zinc Status Indicators. Food Nutr Bull 2007;28: S480-4.
- Wessells KR, Singh GM, Brown KH. Estimating the global prevalence of inadequate zinc intake from national food balance sheets: Effects of methodological assumptions. PloS One 2012;7(11): e50565.
- Wessells KR, Brown KH. Estimating the global prevalence of zinc deficiency: Results based on zinc availability in national food supplies and the prevalence of stunting. PLoS One 2012;7: e50568.
- Food and Agriculture Organization. National Food Balance Sheets. Available at: http://faostat. fao.org/site/655/default.aspx. Accessed 30 March 2015.
- Calloway D, Murphy S, Bunch S. User's guide to the International Mini-list Nutrient Database (a component of the WorldFood Dietary Assessment System). Developed under USAID Cooperative Agreement No. N 5116-A-00–2030–00. Department of Nutritional Sciences, University of California at Berkeley: Berkeley, CA; 1994.

- United Nations. World population prospects: The 2010 revision. Available at: http://esa.un.org/wpp/. Accessed 30 March 2015.
- World Health Organization. Zinc. In: Trace elements for human nutrition and health. Geneva: WHO, 1996:72-101.
- Murphy SP, Beaton GH, Calloway DH. Estimated mineral intakes of toddlers: Predicted prevalence of inadequacy in village populations in Egypt, Kenya, and Mexico. Am J Clin Nutr 1992;56: 565-72.
- Gibson RS, Ferguson EL. Assessment of dietary zinc in a population. Am J Clin Nutr 1998;68: 430S-4S.
- de Onis M, Blössner M, Borghi E. Prevalence and trends of stunting among pre-school children, 1990-2020. Public Health Nutr 2012;15: 142-8.
- Stevens GA, Finucane MM, Paciorek CJ, Flaxman SR, White RA, Donner AJ, Ezzati M. Trends in mild, moderate, and severe stunting and underweight, and progress towards MDG 1 in 141 developing countries: A systematic analysis of population representative data. Lancet 2012;380: 824-34.
- World Health Organization. Physical status: The use and interpretation of anthropometry. Geneva: WHO, 1995.
- de Onis M. Global database on child growth and malnutrition. Geneva: World Heath Organization, 1997.
- R. Core Team. R: A language and environment for statistical computing. Auckland, New Zealand: University of Auckland, 2014.
- Ministerio de Salud Pública y Asistencia Social. ENMICRON–II Encuesta Nacional de Micronutrientes. Guatemala, Guatemala: 2009-2010.
- Instituto Colombiano de Bienestar Familiar. Encuesta Nacional de Situación Nutricional. Bogotá, Colombia, 2010.
- Freire W, Ramirez J, Belmont P, Mendieta MJ, Silva MK, Romero N, Sáenz K, Piñeiros P, Gómez L, Monge R. Encuesta Nacional de Salud y Nutrición. CITY, Ecuador, 2011-2013.
- Ministerio de Salud. Encuesta Nacional de Nutrición y Salud. CITY, Argentina: Ministerio de Salud, 2007.
- Morales M, Villalpando S, García A, Shamah T, Robledo R, Avila M, Rivera J. Iron, zinc, copper

and magnesium nutritional status in Mexican children aged 1 to 11 years. Salud Publica Mex 2012; 54:125-34.

- Mejía-Rodríguez F, Shamah-Levy T, Villalpando S, García-Guerra A, Méndez-Gómez Humarán I. Iron, zinc, copper and magnesium deficiencies in Mexican adults from the National Health and Nutrition Survey 2006. Salud Publica Mex 2013; 55:275-84.
- Villalpando S, García-Guerra A, Ramírez-Silva CI, Mejía-Rodríguez F, Matute G, Shamah-Levy T, Rivera JA. Iron, zinc and iodide status in Mexican children under 12 years and women 12-49 years of age. A probabilistic national survey. Salud Publica Mex 2003;45(suppl 4): S520-9.
- Instituto Colombiano de Bienestar Familiar. Encuesta Nacional de la Situación Nutricional en Colombia. Bogotá, Colombia, 2005.
- Grijalva-Haro MI, Chavarria EY, Artalejo E, Nieblas A, Ponce JA, Robles-Sardin AE. [Impact of fortified milk on the iron and zinc levels in Mexican preschool children]. Nutr Hosp 2014;29:331-6.
- Garcia-Guerra A, Rivera-Dommarco J, Neufeld L, Dominguez-Islas CP. Effect of three supplements with equal micronutrient content on serum zinc concentrations in Mexican children. FASEB J 2009;23:917.13.
- Rosado JL, Camacho-Solís R, Bourges H. [Addition of vitamins and minerals to corn and wheat flour in Mexico]. Salud Publica Mex 1999;41:130-7.
- Rosado JL, Cassís L, Solano L, Duarte-Vázquez MA. Nutrient addition to corn masa flour: Effect on corn flour stability, nutrient loss, and acceptability of fortified corn tortillas. Food Nutr Bull 2005;26:266-72.

- Instituto Colombiano de Bienestar Familiar. Bienestarina. Available at: http://www.icbf.gov.co/ portal/page/portal/PortalICBF/Bienestar/Bienestar ina Accessed 30 March 2015.
- 35. La Frano MR, de Moura FF, Boy E, Lönnerdal B, Burri BJ. Bioavailability of iron, zinc, and provitamin A carotenoids in biofortified staple crops. Nutr Rev 2014;72:289-307.
- Gibson RS. A historical review of progress in the assessment of dietary zinc intake as an indicator of population zinc status. Adv Nutr 2012;3:772-82.
- 37. Sandstead HH, Prasad AS, Penland JG, Beck FWJ, Kaplan J, Egger NG, Alcock NW, Carroll RM, Ramanujam VMS, Dayal HH, Rocco CD, Plotkin RA, Zavaleta AN. Zinc deficiency in Mexican American children: Influence of zinc and other micronutrients on T cells, cytokines, and antiinflammatory plasma proteins. Am J Clin Nutr 2008;88:1067-73.
- 38. Bhutta ZA, Black RE, Brown KH, Gardner JM, Gore S, Hidayat A, Khatun F, Martorell R, Ninh NX, Penny ME, Rosado JL, Roy SK, Ruel M, Sazawal S, Shankar A. Prevention of diarrhea and pneumonia by zinc supplementation in children in developing countries: Pooled analysis of randomized controlled trials. Zinc Investigators' Collaborative Group. J Pediatr 1999;135:689-97.
- Martinez-Torres J, Ramirez-Velez R. [Zinc deficiency and associated factors in Colombian children; results from the 2010 national nutrition survey; a cross sectional study]. Nutr Hosp 2014; 29:832-7.
- 40. Lowe NM, Fekete K, Decsi T. Methods of assessment of zinc status in humans: A systematic review. Am J Clin Nutr 2009;89:2040S-51S.